QS200 SERIES INSERTION ULTRASONIC FLOW METER



SPECIFICATIONS

| Tee Housing Material: | Schedule 80 PVC | | | | |
|--|--|--|--|--|--|
| | Body: PPS (Ryton® R-4) | | | | |
| Insert Wetted Materials: | Sensor: PEI (Ultem 1000) | | | | |
| matorialo | O-Ring: EPDM | | | | |
| Temperature Rating: | | | | | |
| Operating: | 32° F to 140° F (0° C to 60° C) | | | | |
| Storage: | -20° F to +160° F (-29° C to +71° C) | | | | |
| Flow Range: | 0.1 to 15 fps (0.03 to 4.6 m/s) | | | | |
| Accuracy: | Typically ±2% of reading | | | | |
| Operating Pressure: | 203 psi @ 73° F (14 bar @ 23° C) 150 psi @ 140° F (10 bar @ 60° C) | | | | |
| Transducer | Supply Voltage: 7.5V (dc) min. to 36V (dc) max | | | | |
| Excitation: | Quiescent Current: 200 µA (typical) | | | | |
| Output Frequency: | 0 to 100 Hz | | | | |
| Output Pulse Width: | 4 ms | | | | |
| Electrical Cable for Insert Electronics: | 36 inches (914.4 mm) of 18 AWG, solid cop- per, "Direct Burial" (UL 493 & 83) | | | | |

APPLICATIONS

- Turf / Landscape Irrigation Systems
- Agriculture Irrigation

CERTIFICATIONS



Micro Irrigation Systems

Groundwater Monitoring

Greywater

· Reclaimed (Recycled) Water

NSF Certification for PW models only



The QS200 Insertion Ultrasonic Flow Sensor provides an accurate reading of liquid flow rate and accumulated flow. Designed to support commercial irrigation applications, the QS200 is available in five pipe sizes, 1 to 4 in.

Can be a drop-in replacement for most insert paddle wheels that have been installed in a gray schedule 80 PVC tee (1.5" -4" tee) with a quick release pin. Recommend tee and sensor replacement to ensure complete functionality and minimize false readings or fitment issues.

FEATURES / BENEFITS

- Low-cost, effective and easy installation
- No moving mechanical parts (low-maintenance) •
- Simple two-wire connector (for power and pulse) •
- Compatible with most irrigation controllers that have a flow sensor input. See our QS200 K-factor calculator for controller compatibility. https://greatplainsindustries.com/pages/gs200k-factor-calculator
- High accuracy: \pm 2.0% of reading (compared to full scale • accuracy)
- Provides extended leak detection down to 0.1 fps (0.03 m/s) •
- LED light indicators: (green for power and amber for pulse) •
- Patented design
- Certified NSF61 option for those applications where potable • water regulations must be met (PW models)
- External wiring: (direct burial wire)

INSERT DESCRIPTION

Designed for above and below grade applications, such as irrigation, municipal and underground monitoring where the flow rates are between 0.1 to 15 fps (0.03 to 4.6 m/s) and temperatures are below 140° F (60° C). QS200 inserts are supplied with two single conductors, 18 AWG solid copper wire leads that are 36 inches (914.4 mm) in length with UL Style 116666 direct burial insulation.

PRODUCT CONFIGURATION

1 PRODUCT IDENTIFIER:

QS200 = QS200 Insertion Ultrasonic Flow Sensor

2 METER SIZE:

- Blank = Insert Only
- -10 = Schedule 80 PVC Tee 1 inch
- -15 = Schedule 80 PVC Tee $-1-\frac{1}{2}$ inch
- -20 = Schedule 80 PVC Tee 2 inch
- -30 = Schedule 80 PVC Tee 3 inch
- -40 = Schedule 80 PVC Tee 4 inch

3 NSF CERTIFICATION:

- Blank = None
- **PW** = Potable Water Version (NSF Certified)

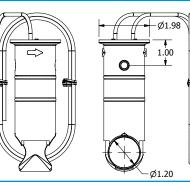




FLOW INSERT SELECTION CHART

| Flow Sensor Pipe | Pipe | e Operating | Operating | Adjoining | Typical ¹ | Hydrawise® ² K-Factor | Rain Master® | Offset | Reference | |
|------------------|---|-----------------------------|---------------------------------------|----------------------------------|----------------------|-------------------------------------|--------------|----------------------------------|------------|--------------|
| Model | Size | Range (Min.) | Range (Max.) | Pipe | K-Factor | (Litre/Pulse) | K-Factor | | Pulses/Gal | Pulses/Litre |
| 06200 10 | QS200-10 1 in. 0.22 GPM (0.83 L/min) 0.1 ft/sec | | 33 GPM | Sch 40 | 0.5575 | 0.0352 | 152 | 0 | 107.62 | 28.43 |
| Q3200-10 | | (124.92 L/min) 15 ft/sec | Sch 80 | 0.5354 | 0.0338 | 146 | 0 | 112.06 | 29.60 | |
| QS200-15 | 1-1⁄2 | | 82 GPM (310.41 L/min) 15 ft/sec | Sch 40 | 0.7923 | 0.0500 | 216 | 0 | 75.73 | 20.00 |
| Q3200-15 | | | | Sch 80 | 0.7860 | 0.0496 | 214 | 0 | 76.34 | 20.17 |
| QS200-20 | 2 in. 0.92 GPM (3.48 L/min) 0.1 ft/sec | nin) (522.39 L/min) | Sch 40 | 1.4610 | 0.0922 | 398 | 0 | 41.07 | 10.85 | |
| Q3200-20 | | | Sch 80 | 1.4568 | 0.0919 | 397 | 0 | 41.19 | 10.88 | |
| QS200-30 | 3 in. | . (7.80 L/min) (1169. | 309 GPM (1169.70 L/min) | Sch 40 | 4.2630 | 0.2690 | 1163 | 0 | 14.07 | 3.72 |
| Q3200-30 | 5 111. | | 15 ft/sec | Sch 80 | 4.0850 | 0.2577 | 1114 | 0 | 14.69 | 3.88 |
| QS200-40 | 3.58 GPM 4 in. (13.55 L/min) | 537 GPM (2032.78 L/min) | Sch 40 | 8.0881 | 0.5103 | 2206 | 0 | 7.42 | 1.96 | |
| Q3200-40 4 III. | 4 111. | 0.1 ft/sec | 15 ft/sec | Sch 80 | 7.9062 | 0.4988 | 2156 | 0 | 7.59 | 2.00 |
| QS200 | Insert Only | | Sch 80 | Use pipe size to determine value | | | 0 | Use pipe size to determine value | | |

DIMENSIONS



1 Controller Brands: BaselineTM, Calsense, Hunter®, HydroPoint® (WeatherTrak®), Rain Bird®, Toro®, © Tucor, and Weathermatic®. 2 Hydrawise®HCC models only.

K-Factor Information:

NOTE: The meter size is molded on the vertical stem of the Tee. FLOMEC ultrasonic meters use K-Factor plus offset numbers for greater accuracy during calibration. These values are derived by calibrating the meters using NIST traceable instrumentation. Using both sets of values to calibrate the meters provides greater accuracy than using only a K-factor value. The K-factor and offset values for each meter are listed above.

Important: The K-factors provided are for reference. Accuracy can be affected by plumbing configuration, fluid condition, adjoining pipe schedule, type of meter tee (non-FLOMEC brand), and entrapped air. Customers should always validate accuracy and adjust K-factor as needed. If using non-FLOMEC tees, K-Factor will be different than those shown. Inconsistencies with these tees affect any stated value. Customers must verify accuracy if concerned.

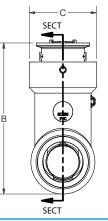
QS200 INSERT

1, 1-1/2, & 2 INCH METERS

| | QS200-10, | QS200-15, | QS200-20, |
|----------------------------------|---------------------|------------|--------------------|
| | QS200-10PW | QS200-15PW | QS200-20PW |
| | 1 INCH | 1-1/2 INCH | 2 INCH |
| A. Length | 4.25 in. | 4.90 in. | 5.56 in. |
| | (108mm) | (124mm) | (141mm) |
| B. Height | 5.38 in. | 5.63 in. | 6.12 in. |
| | (137mm) | (143mm) | (156mm) |
| C. Width (at widest point) | (at widest 2.50 in. | | 2.88 in. (73mm) |
| D. Depth | 4.47 in. | 4.47 in. | 4.94 in. |
| | (114mm) | (114mm) | (125mm) |

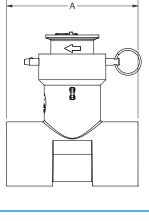
3 & 4 INCH METERS

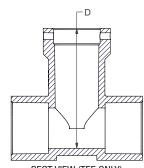
| | QS200-30, QS200-30PW 3 INCH | QS200-40, QS200-40PW 4 INCH |
|----------------------------------|-----------------------------------|-----------------------------------|
| A. Length | 6.63 in. (168mm) | 7.38 in. (187mm) |
| B. Height | 7.20 in. (183mm) | 8.41 in. (213mm) |
| C. Width (at widest point) | 4.18 in. (106mm) | 5.23 in. (133mm) |
| D. Depth | 4.91 in. (124mm) | 6.17 in. (156mm) |



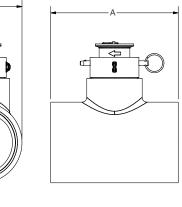
SECT

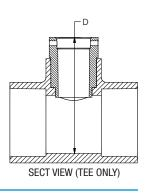
SECT





SECT VIEW (TEE ONLY)







North or South America: GreatPlainsIndustries.com | **Product Support:** 800-835-0113 | Support-Meters@gplains.com Outside North or South America: FLOMEC.com.au | **Product Support:** +61 2 9540 4433 | info@flomec.com.au IND-1102 QS200 Rev D **EN** 01/24